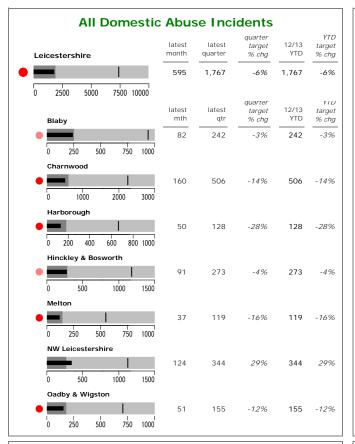
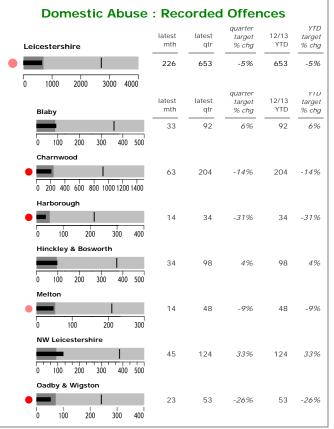

### Domestic Abuse Dashboard: June 2012: PAPER A1









#### Split of Recorded and Non Recorded Incidents 50% 100% rec TY rec LY Leicestershire 37% 36% 38% 35% Blaby Charnwood 40% 40% 27% 28% Harborough Hinckley & Bosworth 36% 33% Melton 40% 36% 35% NW Leicestershire Oadby & Wigston 34% 41%

#### Notes

This dashboard includes details of both recorded offences and non-recordable incidents of domestic abuse. All reports of incidents, whether from victims, witnesses or third parties and whether crime realted or not, will result in the registration of an incident report by the police. Following the initial registration, the incident will subsequently by classed as either a recorded offence or a non-recordable incident.

**Recorded Offences :** The police determine whether the circumstances, as reported, amount to a crime defined by law, based on their knowledge of the law and the Home Office Counting Rules (HOCRs).

Non-recordable Incidents: If an incident is reported but does not constitute a recorded offence it is classed as non-recordable incident

All Domestic Abuse incidents: This includes all incidents registered with Leicestershire Constabulary, where the Domestis Abuse flag on CIS is set to 'Y'.

Target: Increase reporting of domestic abuse offences/incidents compared to 2011/12

Source: http://rds.homeoffice.gov.uk/rds/pdfs10/countgeneral10.pdf



- % domestic recorded offences year to date 2012/13
- % domestic non-recordable incidents year to date
- % domestic recorded offences year to date 2011/12

# Performance Chart Key year to date 2012/13

year to date target

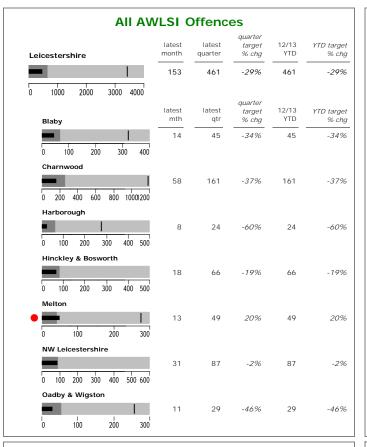
end of year target

- reporting under target (less than 10% under)
- reporting under target (more than 10% under)

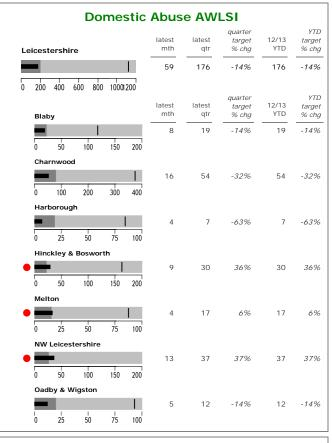
Contact Jeff Hardy Research Manager Leicestershire County Council t: 0116 305 7342 e: jefferson.hardy@leics.gov.uk

## **Domestic Abuse Dashboard: June 2012**

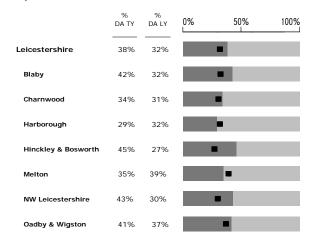




Non Domestic Abuse AWLSI					
Leicestershire	latest mth	latest qtr	quarter target % chg	12/13 YTD	YTD target % chg
_	94	285	-36%	285	-36%
0 1000 2000 3000	latest mth	latest qtr	quarter target % chq	12/13 YTD	YTD target % chq
ыару	6	26	-43%	26	-43%
0 50 100 150 200 Charnwood					
0 200 400 600 800 1000	42	107	-40%	107	-40%
Harborough					
0 50 100 150 200	4	17	-59%	17	-59%
Hinckley & Bosworth  0 100 200 300 400	9	36	-39%	36	-39%
Melton					
0 50 100 150 200	9	32	28%	32	28%
NW Leicestershire	18	50	-19%	50	-19%
0 100 200 300 400					
Oadby & Wigston	6	17	-50%	17	-50%
0 50 100 150 200					



## **Split of Domestic and Non-domestic Offences**



Includes all offences recorded as AWLSI (assault with less serious injury), split by domestic and non-domestic offences.

Recorded Offences: The police determine whether the circumstances, as reported, amount to a crime defined by law, based on their knowledge of the law and the counting rules.

Domestic Offences: This includes all incidents registered with Leicestershire Constabulary, where the Domestis Abuse flag on CIS, set by the recording officer, is set to 'Y'.

Assault with Less Serious Injury (AWLSI): Based on the Home Office Counting Rules for Recorded Crime, this includes all offences classed as 8G Actual bodily harm and other injury or 8| Racially or religiously aggravated actual bodily harm and other injury

Target: Reduction in number of assault with less serious injury offences compared to 2011/12

Source: http://rds.homeoffice.gov.uk/rds/pdfs10/countgeneral10.pdf http://rds.homeoffice.gov.uk/rds/pdfs10/countviolence10.pdf

#### **Split Chart Key**

- % domestic AWLSI offences year to date 2012/13
- % non-domestic AWLSI offences year to date
- % domestic AWLSI offences year to date 2011/12

## **Performance Chart Key**



target 2012/13

- year to date target
- volume of reporting is currently greater than last year to date

Contact Jeff Hardy Research Manager Leicestershire County Council t: 0116 305 7342 e: jefferson.hardy@leics.gov.uk