All Offences and Incidents for Leicestershire County and Districts

Choose Category
All Offences and Incidents

Designed by Karen Earp: Produced by the Research and Insight Team, Leicestershire County Council
Data Source: Leicestershire Police CIS (Provided by the Performance Review team)
Contact: karen.earp@leics.gov.uk, 0116 305 7260

#### Number of recorded incidents by Quarter and YTD Two year trend chart FY 2016 FY 2015 % Change O4 YTD Q4 YTD Q1 Q2 Q3 Q1 Q2 Q3 -19.0% Blaby 238 245 224 942 157 192 180 234 763 -18.9% Charnwood 518 480 2,022 359 437 1.639 -21.2% Harborough 166 164 154 119 603 114 108 120 133 475 -15.6% **Hinckley & Bosworth** 325 313 255 1,229 220 286 253 278 1,037 -36.3% 88 363 Melton 147 157 130 570 92 110 73 -20.0% **NWLeics** 332 260 1,188 213 250 213 274 286 310 Oadby & Wigston -18.6% 174 161 127 625 104 113 141 151 509 602 515 1,849 1,876 1,859 1,595 7,179 1,259 1,473 1,409 1,595 5,736 Leicestershire -20.1%

Non-recordable Incidents for Leicestershire County and Districts

Choose Category
Non-recordable Incidents

Designed by Karen Earp: Produced by the Research and Insight Team, Leicestershire County Council
Data Source: Leicestershire Police CIS (Provided by the Performance Review team)
Contact: karen.earp@leics.gov.uk, 0116 305 7260

#### Number of recorded incidents by Quarter and YTD Two year trend chart YTD FY 2016 FY 2015 % Change Q4 **YTD** Q4 YTD Q1 Q2 Q3 Q1 Q2 Q3 -53.7% Blaby 166 165 164 123 618 63 90 64 69 286 -50.6% Charnwood 305 1,325 348 138 193 154 169 654 -53.7% Harborough 108 109 100 76 393 50 42 44 182 -42.3% **Hinckley & Bosworth** 197 196 137 737 104 145 87 89 425 -60.5% Melton 85 63 319 27 24 22 126 -49.2% **NWLeics** 206 217 156 769 87 112 92 100 391 190 -53.3% Oadby & Wigston 125 105 68 392 38 45 59 183 379 Leicestershire 928 4,553 1,182 1,235 1,208 507 680 508 552 2,247 -50.6% 161

Recorded Offences for Leicestershire County and Districts

Choose Category Recorded Offences

Designed by Karen Earp: Produced by the Research and Insight Team, Leicestershire County Council
Data Source: Leicestershire Police CIS (Provided by the Performance Review team)
Contact: karen.earp@leics.gov.uk, 0116 305 7260

#### Number of recorded incidents by Quarter and YTD Two year trend chart FY 2016 YTD FY 2015 % Change Q4 YTD Q3 Q4 **YTD** Q1 Q2 Q3 Q1 Q2 47.2% Blaby 41.3% Charnwood 39.5% Harborough 24.4% **Hinckley & Bosworth** -5.6% Melton 66 237 33.4% **NWLeics** 39.9% Oadby & Wigston 92 326 32.9% Leicestershire 667 2,626 901 1,043 3,489

Recorded Offences: Total Violence Against The Person (VAP)

for Leicestershire County and Districts

**Choose Category** 

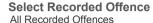
Recorded Offences: Total Violence Against The Person (VAP)

Designed by Karen Earp: Produced by the Research and Insight Team, Leicestershire County Council
Data Source: Leicestershire Police CIS (Provided by the Performance Review team)
Contact: karen.earp@leics.gov.uk, 0116 305 7260

#### Number of recorded incidents by Quarter and YTD Two year trend chart FY 2016 FY 2015 % Change Q4 **YTD** Q4 **YTD** Q1 Q2 Q3 Q1 Q2 Q3 36.0% Blaby 53 59 58 77 247 57 78 82 119 336 27.6% Charnwood 177 120 135 521 152 152 184 25.7% Harborough 45 45 36 167 45 62 62 210 8.7% **Hinckley & Bosworth** 106 96 92 98 392 87 115 131 426 -6.8% Melton 52 47 190 46 39 50 177 26.1% **NWLeics** 70 83 75 299 89 90 84 114 377 71 35.4% Oadby & Wigston 45 175 49 66 237 233 21.9% Leicestershire 513 1,991 483 478 525 549 635 719 2,428 517

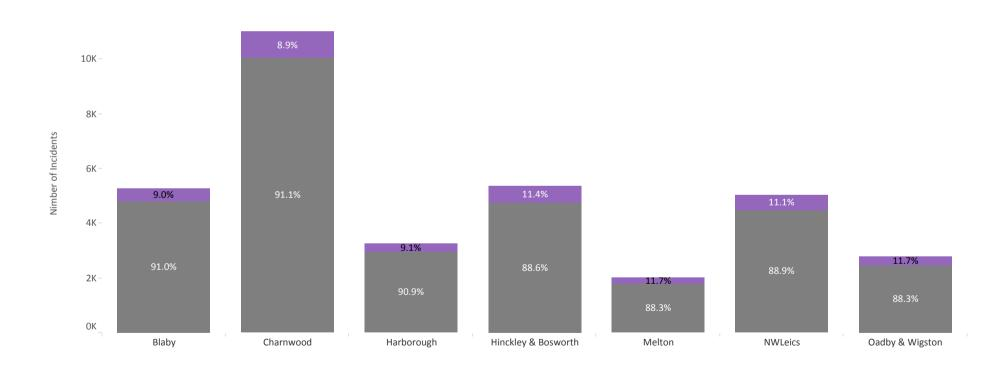
Split of Domestic and Non-domestic Offences: All Recorded Offences

in Leicestershire County and Districts



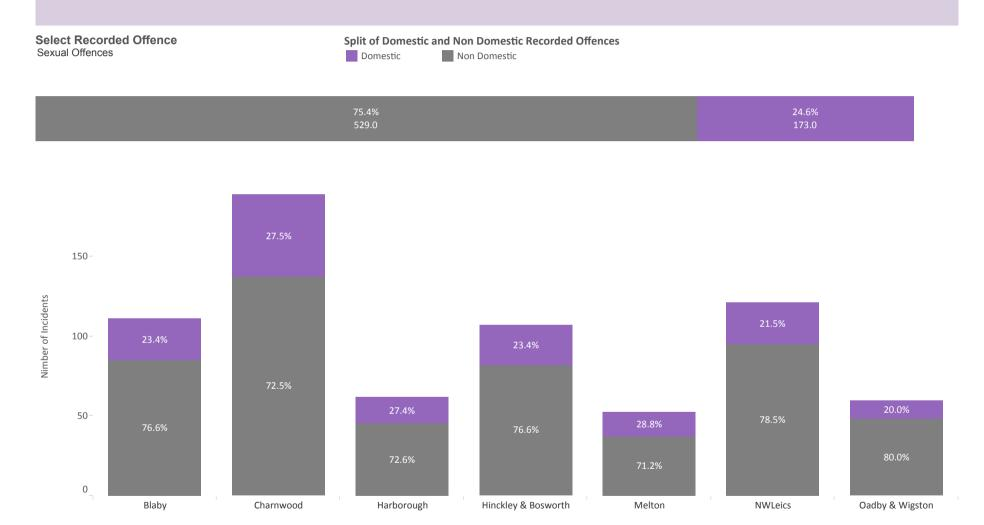






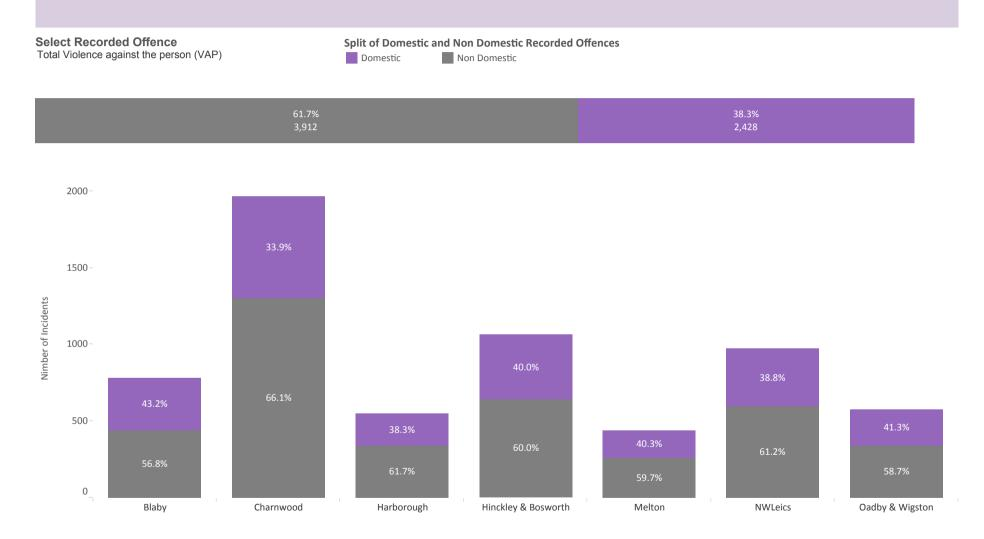
Split of Domestic and Non-domestic Offences: Sexual Offences

in Leicestershire County and Districts



**Split of Domestic and Non-domestic Offences:** Total Violence against the person (VAP)

in Leicestershire County and Districts



# Domestic Abuse Dashboard: YTD Quarter 4 2015/16 Split of recorded and non-recorded domestic incidents in Leicestershire County and Districts

Split of recorded and non-recorded domestic incidents

Recorded

Non-recorded

Split of recorded (offences) and non-recorded (no offence) domestic incidents reported to the police in Leicestershire County.

